



## **Bridging Futures Art and Essay Contest Information**

#### **Contest Guidelines**

#### Who is eligible?

• Any Washington State resident who is currently enrolled in elementary school (grades K-5).

#### What are the criteria?

- Drawings must be submitted on an 8 ½" by 11" piece of paper.
- Artwork should demonstrate how we can make I-90 safer for people and wildlife. Students are encouraged to invent a way for fish and wildlife to safely cross the road under, over or through the highway.
- Examples from last year's contest can be viewed at www.i90wildlifebridges.org.
- Essays should describe the drawing and answer the following question: Why is it important to consider animals when designing highways? There is no word limit for the essay.
- A permission slip must be completed for the submission to be considered.
- Please include the student's name, teacher, school and grade level on the back of each drawing and on each essay.

#### What resources are available?

The following information can be accessed on the I-90 Project Web page (www.wsdot.wa.gov/Projects/I90/SnoqualmiePassEast) or mailed upon request:

- Classroom discussion guide to help plan your lesson.
- 3D fly-through video of the I-90 Project, which includes wildlife under- and overcrossings.
- In-depth video about the history and importance of the I-90 Project.
- Project activity books to help explain wildlife and highways.

Project staff members are available to give a presentation to your class upon request.

#### When is the deadline?

Contest entries must be postmarked by Friday, April 20, 2012.


#### Who do I contact for more information?

For more information, please contact:

Meagan McFadden, WSDOT Communications; McfaddM@wsdot.wa.gov; 509-577-1618 or Jen Watkins, I-90 Bridges Coalition; jwatkins@conservationnw.org; 206-675-9747 x 203

#### Who will judge the entries?

The staff of the I-90 Wildlife Bridges Coalition and WSDOT's I-90 Project team will select the finalists. Guest judges from around the state, including a representative from the Governor's office, will pick the top two winners. Winners will be announced within a couple weeks of the contest end date.







# **Bridging Futures Art and Essay Contest Classroom Discussion Guide**

The following information is intended to guide your lesson plans for educating students on safety issues surrounding wildlife and highways. Providing background information will prepare students as they gear up to participate in the eighth annual Bridging Futures Art and Essay Contest.

### Introducing the topic

#### Q: How do you know when it is safe to cross the street?

A: Obey all traffic signs; use crosswalks; stop, look and listen; walk, don't run; use crossing guards at school; wait until there is no traffic to begin crossing; keep looking for traffic until you have finished crossing. It is safe to cross when the roadway is clear in all directions.

# Q: Ask students to imagine what it would be like to cross a busy road without those helpful tools.

A: Allow student discussion.

#### Q: How do animals know when to cross the road?

A: Allow student discussion.

#### Q: What kinds of fish and wildlife live in the Cascade Mountains?

A: Bears, deer, elk, cougars/mountain lions, fish, wolverines, lizards, frogs, salamanders, bugs, bats, squirrels, flying squirrels, etc.

#### Q: How can people help wildlife cross highways and roads?

A: After some discussion, explain that the Washington State Department of Transportation (WSDOT) is planning to build wildlife overcrossings and undercrossings along the highway to reconnect animals with their habitats.


#### Q: How will wildlife bridges benefit people?

A: Explain how wildlife bridges protect people while allowing animals to safely cross the highway. Building wildlife bridges on I-90 will reduce the number of animals on the roadway and the number of vehicle and animal collisions.

(Depending on time, show the design visualization video and/or the I-90 Project video on our websites.)

## Q: Do you have any specific ideas for how WSDOT can reconnect wildlife with their habitats?

A: Encourage students to share their feedback and let them know WSDOT wants to hear their ideas too!



# **Bridging Futures Art and Essay Contest Classroom Discussion Guide**

(continued)

#### Student Feedback

Students may ask the following questions:

#### Q: How will animals know how to use the wildlife bridges?

A: WSDOT will install special fencing near the highway that will guide the wildlife to the wildlife bridges, keeping them off the highway and keeping drivers safe from collisions.


#### Q: How does WSDOT know where to put the bridges?

A: WSDOT and the I-90 Bridges Coalition have been studying and monitoring the different wildlife in the Central Cascades for several years. We've also tracked how wildlife crosses the highway - whether it's by using culverts or directly crossing the road. There are many different ways to monitor wildlife, including tracking footprints in the mud and snow, collecting hair samples, and using heat sensor cameras. After the monitoring is complete, researchers compute all the wildlife data and share it with highway engineers. The engineers use this data to design wildlife crossing structures into the I-90 Project.

#### **Explaining the contest**

- Discuss the contest (drawing and essay portion) with your students, letting them know that WSDOT wants to use their ideas and knowledge to help educate the public.
- WSDOT also needs their help to plan future highway designs that make travel safer for people and wildlife.
- Remind students that the wildlife bridges can go under, over, or through the highway!
- WSDOT and the Bridges Coalition will honor the winners of the contest with an awards ceremony at their school and possibly at a community event at the Suncadia Resort in Cle Elum. The contest winners will receive a framed version of their artwork and fun prizes.
  Their artwork will be displayed in businesses and rest areas along the I-90 corridor. The winners' teacher will receive a \$200 cash prize and other prizes to be used for their classroom.

Contact Meagan McFadden, WSDOT Communications, to schedule a presentation for your class, 509-577-1618 or McFaddM@wsdot.wa.gov.





Picture of deer captured from wildlife monitoring camera



Picture of bear captured from wildlife monitoring camera

### **Contest Participant Entry and Essay Form**

This form indicates parental or guardian consent for a student to enter the 2012 Bridging Futures Contest and have their work used for educational purposes if selected.

The 2012 Bridging Futures contest is a joint effort between the Washington Department of Transportation and the I-90 Wildlife Bridges Coalition to teach students about the issues surrounding wildlife and roads.

Permission is needed to ensure that we can use the artwork and essays for educational communication needs.

Please sign below to grant permission for entry.	
Students Name, School, Grade:	
	_
Parent and/or guardian Name:	
Parent and/or guardian signature:	
Contact information:	

Please use the space below to write an essay to accompany your drawing answering the following question, "Why is it important to consider animals when designing highways?"